

Color Variants VI422113 Stainless steel frame Width 38 cm

Optional accessories GP900001 Stainless steel frying sensor pan GP900002 Stainless steel frying sensor pan GP900003 Stainless steel frying sensor pan

Installation Accessories VA420000 Connection strip for combination with other Vario appliances of the 400 series for flush installation VA420010 Connection strip for combination with other Vario appliances of the 400 series

for surface installation

VI422113 Vario flex induction cooktop 400 series Stainless steel frame Width 38 cm

Flex function for combining the

rectangular cooking areas Free positioning of cookware inside combined cooking areas Frying sensor function for temperature control in pans Easy control of all functions with two color displays Solid stainless steel control knob Precision crafting of 3 mm stainless steel For surface installation with a visible edge or for flush installation Can be combined perfectly with other

Cooking zones

2 flex induction cooking areas 19x24 cm (2200 W, with booster 3700 W), linked together 38x24 cm (3300 W, with booster 3700 W).

Vario appliances of the 400 series

### Handling

Control knobs with illuminated ring, cooking zone and output level markings. Electronic power control in 12 pakāpes (1...12). User friendly control with two color display (white / orange).

# Features

Flex function for rectangular cooking areas. Frying sensor function. Booster function. Stopwatch. Short-term timer. Options menu. Cooktop-based ventilation control (with suitable hood). Integrated WiFi module for digital services (Home Connect). The availability of the Home Connect functionality depends on the availability of the Home Connect Services in your country. Home Connect Services are not available in every country - for further information please check: www.home-connect.com

## Safety

Safety shut-off.

#### Planning notes

Depending on the type of installation (surface-mounted or flush-mounted), the specific location of the cut-out and the knob positions may vary. The horizontal positioning of the knobs may be aligned with the specific cooking areas.

The drawing "Installation of the control knob" must be observed if the panel is more than 23 mm thick (there must be a recess at the rear)

a recess at the rear). If combining several Vario appliances of the 400 series, a connection strip VA 420 must be placed between the appliances. Depending on the type of installation, the corresponding connection strip must be provided. The bearing capacity and stability, in the case of thin worktops in particular, must be supported using suitable substructures. Take into account the appliance weight and additional loads. Additional instructions for flush installation:

# Characteristics

Product name/family Vario/Domino cooking zone cera Built-in / Free-standing CONSTR\_TYPE.Built-in Energy input Electric Total number of positions that can be used at the same time 2 Required niche size for installation (HxWxD) 57 x 360 x 490-500

Width of the product (mm) 380 Dimensions of the product (mm) 57 x 380 x 520 Dimensions of the packed product (HxWxD) (mm) 120 x 580 x 600 Net weight (kg) 9.877 Gross weight (kg) 10.9 Residual heat indicator Location of control panel External control Basic surface material Ceramic Color of surface Black, Stainless steel Color of frame Stainless steel Approval certificates AFNOR, CF Length of electrical supply cord (cm) 150 EAN code

Consumption and connection features Electrical connection rating (W) 3700

Gas connection rating (W) Current (A) 16 Voltage (V) 220-240 Frequency (Hz)

50; 60

4242006285029

created on 2020-04-20 Page 1 Installation is possible in worktops made of stone, synthetics or solid wood. Heat resistance and watertight sealing of the cut edges must be observed. Concerning other materials please consult the worktop manufacturer. The groove must be continuous and even, so that uniform placing of the appliance on the gasket is ensured. Do not use discontinuous lining. The joint width may vary due to size tolerances of the combinations and of the worktop cut-out. If installing several appliances in individual cut-outs allow for a division bar of minimum 50 mm between the individual cut-outs. Operates with magnetic (induction) iron pots and pans only. For an optimal heat distribution, the use of sandwich bottom cookware is recommended.

### Connection

worktop from above.

Total connected load 3.7 KW. Connecting cable 1.5 m without plug. Power consumption standby/display off 0.2 W. Power consumption standby/network 1.4 W. Please check the user manual for how

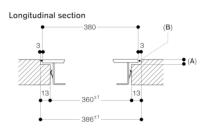
Appliance can be snapped into the

Appliance weight: approx. 10.

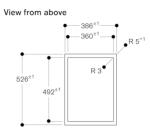
to switch off the WiFi module.



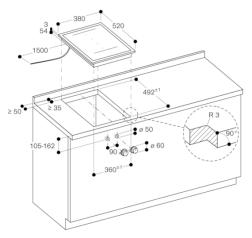
VI422113 Vario flex induction cooktop 400 series Stainless steel frame Width 38 cm created on 2020-04-20 Page 2



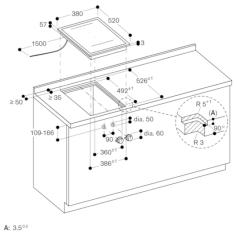




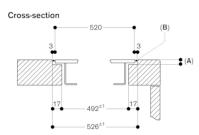
measurements in mm



measurements in mm



measurements in mm



A: 3.5<sup>05</sup> B: Fill with silicone measurements in mm

