

**Color Variants** 

BSP260101

Full glass door in Gaggenau Anthracite Width 60 cm

BSP260131

Full glass door in Gaggenau Silver Width 60 cm

Included accessories

1 x outlet hose 3m

1 x grid.

1 x pluggable meat probe.

1 x water inlet hose 3m.

1 x STS tray. punched.

40 mm deep

Optional accessories

GN010330 GN114130

Gastronorm insert, stainless steel, GN 1/3

GN114230

Gastronorm insert, stainless steel, GN 2/3

GN124130

Gastronorm insert, stainless steel, GN

GN124230

Gastronorm insert, stainless steel, GN

2/3 GN340230

Gastronorm roaster in cast aluminium

**Product Variants** 

BSP261101

Combi-steam oven 200 series Full glass door in Gaggenau Anthracite Width 60 cm

controls at the top

BSP260101 Combi-steam oven 200 series Full glass door in Gaggenau Anthracite Width 60 cm controls at the top

Flush installation Fixed inlet and outlet water connection Large cavity LED light source External steam generation Steaming without pressure Hot air 30 °C to 230 °C can be combined with chosen humidity level of 0%, 30%, 60%, 80% or 100% Sous-vide cooking with accurate temperature regulation Full surface grill behind glass ceramic, combinable with circulated air up to 230 °C and steam **Automatic programmes** Core temperature probe with estimation of cooking time Hot air fan rotates in both directions for ideal heat distribution TFT touch display Panel-free appliance with surface control module Electronic temperature control from 30 °C to 230 °C 50 litres net volume

# Heating methods

Hot air + 100 % humidity. Hot air + 80 % humidity. Hot air + 60 % humidity. Hot air + 30 % humidity. Hot air + 0 %humidity. Low temperature cooking. Sous-vide cooking. Full surface grill level 1 + humidity. Full surface grill level 2 + humidity. Full surface grill + circulated air. Dough proofing. Defrosting. Regenerating.

# Handling

Rotary knob and TFT touch display operation.

Clear text display.

Option to save individual recipes (incl. core temperature probe). Personalisation of automatic

programmes.

Information key with use indications. Side-opening door opens up to 110° angle.

Full surface grill 2000 W behind glass ceramic.

Steam removal.

Three-point core temperature probe with automatic shut-off and estimation of cooking time.

Automatic programmes.

Actual temperature display.

Timer functions: cooking time, cooking time end, timer, stopwatch, long-term timer.

Automatic boiling point detection.

LED light on the side.

Hygienic stainless steel cooking interior.

4 tray levels.

Home network integration for digital services (Home Connect) either via cable connection LAN (recommended) or wireless via WiFi.

The availability of the Home Connect functionality depends on the availability of the Home Connect Services in your country. Home Connect Services are not available in every country - for further information please check: www.home-connect.com

# Safety

Child lock.

Characteristics

Color / Material Front

Anthracite

Construction type

Door opening

Built-in

Lateral

Required niche size for installation (HxWxD)

450-450 x 560-560 x 550

Dimensions of the product (mm) 455 x 590 x 540

Dimensions of the packed product

(HxWxD) (mm) 585 x 825 x 695

Control Panel Material

**Door Material** Glass

Net weight (kg)

45.704

Approval certificates

Australia Standards, CCC, CE, China, China ROHS 20, Eurasian, G-Mark, Ukraine, VDE

Length of electrical supply cord (cm)

EAN code

4242006278069

Consumption and connection features Electrical connection rating (W)

Current (A)

Voltage (V)

Frequency (Hz)

Plug type

Gardy plug w/ earthing

Approval certificates

Australia Standards, CCC, CE, China, China ROHS 20, Eurasian, G-Mark, Ukraine, VDE

Number of cavities (2010/30/EC)

Usable volume (of cavity) - NEW (2010/30/EC)

Energy efficiency class (2010/30/EC)

Energy consumption per cycle conventional (2010/30/EC)

Energy consumption gas oven per cycle conventional (2010/30/EC)

Energy consumption per cycle forced air convection (2010/30/EC) 0.72

Energy consumption gas oven per cycle forced air convection (2010/30/EC) Energy efficiency index (2010/30/EC) 94.7

created on 2020-03-16 Page 1

Safety shut-off.

Cooled housing with temperature protection.

#### Cleaning

Cleaning aid.

Descaling programme for the steam generator

Drying function.

Grease filter, dishwasher-safe.

Strainer filter, removable.

### Planning notes

Door hinge not reversible.

No other electrical appliances should be installed above the BS.

At no point may the outlet hose be positioned higher than the bottom edge of the appliance. The outlet hose must also be at least 100 mm lower than the appliance outlet (see drawing "drain connection").

Inlet hose can be extended once. The outlet hose must not be longer than a maximum of 5 m.

The water connection (1) for the inlet hose must always be accessible and not located directly behind the appliance.

The connection of the outlet hose to the siphon (2) must not be directly behind the appliance and should be accessible.

The descaling system GF 111 100 (3) must be installed when connecting the appliance if the water hardness exceeds 7° dH.

The door panel surface of the appliance extends 21 mm from the furniture cavity.

The outer edge of the door handle extends 72 mm from the furniture cavity.

Necessary lateral gap between appliance door and furniture panel of min. 5 mm.

Consider the overhang, incl. the door handle, when planning to open drawers next to the appliance.

When planning a corner solution, pay attention to the 110° door opening

The main socket needs to be planned outside of the niche.

# Connection

Energy efficiency class A at a range of energy efficiency classes from A+++ to

Total connected load 3.1 KW.

Only cold water connection. Inlet hose 3.0 m with 3/4 " (26.4 mm) connection, extendable.

Outlet hose (ø 24 mm) 3.0 m (HT-Hose). Connecting cable 1.5 m with plug. Plan a LAN cable.

Power consumption standby/display on 0.8 W. Power consumption standby/display off

0.5 W. Power consumption standby/network

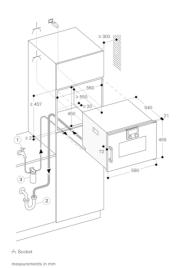
Time auto-standby/display on 20 min. Time auto-standby/display off 20 min.#

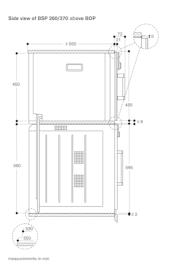
Time auto-standby/network 20 min. Please check the user manual for how to switch off the WiFi module.




BSP260101 Combi-steam oven 200 series Full glass door in Gaggenau Anthracite Width 60 cm controls at the top

created on 2020-03-16 Page 2







A: LAN connection B: Electric terminal box C: Water outlet D: Cold water inlet

measurements in mm

